



PURE EXPOSURE TO THE URANIUM COMMODITY

INVESTOR PRESENTATION

October





Disclaimer

This presentation (the "Presentation") is provided on a strictly private and confidential basis for information purposes only and does not constitute, and should not be construed as, an offer to sell or issue securities or otherwise constitute an invitation or inducement to any person to purchase, underwrite, subscribe for or otherwise acquire securities in Yellow Cake plc (the "Company"). By viewing this Presentation, you will be deemed to have agreed to the obligations and restrictions set out below.

The information contained in this Presentation is being made only to, and is only directed at, persons to whom such information may lawfully be communicated. This Presentation may not be (in whole or in part) reproduced, distributed, stored, introduced into a retrieval system of any nature or disclosed in any way to any other person without the prior written consent of the Company.

Without prejudice to the foregoing paragraph, this Presentation is being distributed only to, and is directed only at, persons who: (A) in the United Kingdom have professional experience in matters relating to investments who fall within the definition of "investment professionals" in Article 19(5) of the Financial Services and Markets Act 2000 (Financial Promotion) Order 2005, as amended, (the "Order") or are high net worth bodies corporate, unincorporated associations and partnerships and trustees of high value trusts or other persons falling within Articles 49(2)(a)-(d) of the Order (and the contents of this Presentation have not been approved by an authorised person for the purposes of the Financial Services and Markets Act 2000) and who in each case are also Qualified Investors (as defined below); (B) in member states of the European Economic Area ("EEA") are gualified investors within the meaning of Article 2(1)(e) of the Prospectus Directive (Directive 2003/71/EC), as amended ("Qualified Investors");

(C) are residents of Canada or otherwise subject to the securities laws of Canada that are "permitted clients" as defined in National Instrument 31-103 – Registration Requirements, Exemptions and Ongoing Registrant Obligations; (D) in Australia, are sophisticated investors or professional investors as those terms are defined in subsections 708(8) and 708(11) of the Corporations Act; (E) in South Africa, are one or more of the persons or entities referred to in section 96(1) of the Companies Act; (F) in Hong Kong, are professional investors for the purposes of the Securities and Futures Ordinance (Chapter 571 of the Laws of Hong Kong); (G) in Singapore, are accredited investors or institutional investors as those terms are defined in Section 4A of the Securities and Futures Act (Chapter 289) of Singapore or (H) are any other person to whom this Presentation may lawfully be provided and all such persons are "relevant persons".

Any investment or investment activity to which this communication relates is only available to and will only be engaged in with such relevant persons and all other persons should not act on this Presentation or any of its contents. It is a condition of you receiving this Presentation that you are a person to whom the Presentation may lawfully be provided and by viewing this Presentation you warrant and represent to the Company that you are such a person. While and past performance is not a guide to future performance this presentation refers to previous performances.

No representations or warranties, express or implied are given in, or in respect of, this Presentation including the accuracy or completeness of the information herein and the information contained in this Presentation has not been independently verified. To the fullest extent permitted by law in no circumstances will the Company, 308 Services or any of their respective subsidiaries, shareholders, affiliates, representatives, partners, directors, officers, employees, advisers or agents be responsible or liable for any losses of any nature arising from the use of this Presentation, its contents, its omissions, reliance on the information contained within it, or on opinions communicated in relation thereto or otherwise arising in connection therewith by any person. Recipients of this Presentation are not to construe its contents, or any prior or subsequent communications from or with the Company or its representatives as investment, legal or tax advice. In addition, this Presentation does not purport to be all-inclusive or to contain all of the information that may be required to make a full analysis of the Company. Recipients of this Presentation should each make their own evaluation of the Company and of the relevance and adequacy of the information and should make such other investigations as they deem necessary.

This Presentation contains "forward looking statements". These statements contain the words "anticipate", "believe", "intend", "estimate", "expect", "likely" and words of similar meeting. All statements other than statements of historical facts included in this Presentation including, without limitation, those regarding the Company's business strategy, plans and the future market environment are forward-looking statements. Such forward-looking statements are based on numerous assumptions regarding the Company's business strategies and the environment in which the Company will operate in the future. These forward-looking statements speak only as at the date of this presentation, and the Company, 308 Services and their shareholders, affiliates, representatives, partners, directors, officers, employees, advisers and agents, expressly disclaim any obligation or undertaking to update any forward-looking statements contained herein. No statement in this presentation is intended to constitute a profit forecast.

By participating in this Presentation or by accepting any copy of this Presentation, you agree to be bound by the foregoing limitations.

Yellow Cake



Buy and hold strategy

We purchase uranium and hold for the long-term

No exploration, development or operating risk

Pure exposure to the uranium commodity price

Ability to purchase in volume, at the spot price

Ability to purchase US\$100m of U_3O_8 from Kazatomprom

Inventory stored In safe jurisdictions

per year

Uranium stored in Canada (Cameco) and France (Orano)

Low-cost structure



Outsourced operating model Annual operating costs of <1% of NAV

Uranium market update September 2022

Spot Market Overview¹



- Activity in the spot market showed a slight improvement during September as volume rose from August's level of less than one million lbs. up to 3.6 million lbs. This brings the total for CY2022 to 46.9 million lbs., well off the total purchased through September 2021 of 76.2 million lbs. The August UxC U₃O₈ price stood at \$49.00 /lb. (29 August) but then closed August at \$53.00 /lb. increasing \$4.00 /lb. over the 29-31 August period. The spot price declined to below \$50.00 /lb. by mid-September before finishing the month at \$48.50 /lb
- UxC completed its bi-annual assessment of global uranium inventories and concluded that "After seven years of tracking global inventories, it is now clear that the era of excessive inventories overhanging the nuclear fuel markets is emphatically behind us". Furthermore, UxC's review of the third quarter spot market remarked that "if spot demand sees any meaningful increase in the months ahead, the spot price could be susceptible to greater upward price pressure with fewer inventories available in the market."
- The Sprott Physical Uranium Trust ("SPUT") continued to severely restrict spot market buying during the month of August. The trust reported total acquisitions of 350,000 lbs. during August after purchasing only 300,000 lbs. in July. However, SPUT acquired a further 1.0 million lbs. during September. As of 3 October 2022, SPUT holds a total of 58.6 million pounds U₃O₈. During the third calendar quarter 2022, SPUT traded at a discount to NAV for 61 days and at a premium for 2 days
- Longer term uranium price indicators either remained stable (3-year Forward price remained at \$54.50/lb.), increased slightly (5-yr Forward rose to \$58.25/lb. from \$57.75/lb.) or incrementally declined during the month (Long-Term Price fell by \$1.00/lb. to \$49.00/lb.)

U.S.A²

The U.S. Department of Energy completed a comprehensive study assessing a coal-to-nuclear transition strategy ("Investigating Benefits and Challenges of Converting Retiring Coal Plants into Nuclear Plants"). The assessment found that 157 retired coal plant sites and a further 237 operating coal plant sites could be potential candidates for a coal-to-nuclear transition. The study found that 80% of those coal sites are good candidates to host advanced reactors smaller than 1.0GWe

Sources:

- 1. UxC Weekly, Vol 36, No 36-40; Sprott.com, "Daily and Cumulative Pounds of Uranium (U3O8) Acquired by Trust")
- 2. USDOE, "DOE Report Finds Hundreds of Retiring Coal Plant Sites Could Convert to Nuclear", 13 September 2022

Uranium market update September 2022

92 VELLOW CAKE PLC

The United Nations¹

- The United Nations Economic Commission for Europe ("UNECE") released a study of the impacts of climate change ("Roadmap to Carbon Neutrality for Europe, North America and Central Asia"). The report identifies a range of technology and policy solutions for the region to attain carbon neutrality by 2050 despite the current energy and geopolitical crises. Noting that over 80% of the primary energy mix in the UNECE is fossil fuel based, the group calls for the accelerated phase-out of unabated fossil fuels and the scale-up of electrification of all sectors with emphasis on renewable energy and nuclear power
- Under the base Carbon Neutrality scenario, nuclear energy doubles by 2050 (20% of total global electricity generation) while under the Carbon Neutrality innovation scenario, nuclear power provides 30% of total global electricity generation: 874GWe of installed nuclear capacity, of which 450GWe is projected to be SMRs

The IAEA²

 On 26 September, The International Atomic Energy Agency ("IAEA") released its latest annual forecast of nuclear power capacity extending through the year 2050. In its high case scenario, the IAEA envisions world nuclear generating capacity more than doubling to 873GWe by 2050 (representing an incremental 81GWe above the 2021 forecast), compared with current levels of around 390GWe

Saudi Arabia³

Saudi Arabia's Ministry of Energy announced (26 September) that the Middle Eastern country has initiated a study focused on licensing that country's first nuclear power plant. Moreover, the government is working with the IAEA to develop a national nuclear energy program under the Milestones Approach and that the country has progressed to Phase 3 of that program which includes contracting, licensing, and construction of a nuclear power plant. Saudi Arabia distributed a formal inquiry in June of this year to four countries; China, France, South Korea and the United States for the possible construction of two 1400MWe reactors

Sources:

- 1. UNECE, "Carbon Neutrality by 2050 is Still Achievable Despite Energy Crisis, According to New UN Report", 19 September 2022
- 2. International Atomic Energy Agency, "IAEA Projections for Nuclear Power Growth Increase for Second Year Amid Climate, Energy Security Concerns", 26 September 2022
- 3. UxC Weekly, Vol 36, No 40, "Saudi Arabia Commences Licensing Study for First Commercial Nuclear Power Plant", 3 October 2022

Uranium market update September 2022



Germany¹

Germany has taken the decision to maintain operations at the country's three remaining reactors; The Emsland, Isar-2, and Neckarwestheim-2, until mid-April 2023, rather than shut-down and decommission the units which had been slated for December 2022. The closures were previously planned in accordance with Germany's long-standing nuclear phase-out policy initiated subsequent to the Fukushima nuclear accident in March 2011

South Korea²

South Korea has added nuclear power to the country's taxonomy on sustainable activities. Environment Ministry Director, Cho Hyun-soo, announced the inclusion which was a change from the previous administration's stance on nuclear power. The policy change is expected to hasten the restart of construction of Units 3 & 4 of the Shin Hanul nuclear power plant which had been suspended under the previous anti-nuclear president, Moon Jae-in

UK³

- On September 28, EDF Energy announced it is considering lifespan extensions for Hartlepool and Heysham 1 in the UK, both of which are currently scheduled for permanent closure in 2024. Additionally, the company said it is discussing with multiple suppliers the option of constructing advanced reactors at Hartlepool
- EDF has estimated that total nuclear output in the UK in 2022 will reach 42TWh. To sustain power generation going forward, the utility intends to invest £1 billion in its UK nuclear power plants from 2023 to 2025

Japan³

- In a September 29 press release, Mitsubishi Heavy Industries ("MHI") announced a conceptual design for an advanced 1,200MWe PWR called SRZ-1200. MHI developed SRZ1200 in cooperation with four Japanese utilities (Kansai Electric Power, Kyushu Electric Power, Hokkaido Electric Power, and Shikoku Electric Power)
- The reactor includes advanced safety features to align with enhanced Japanese regulatory standards to better withstand natural disasters. It can also cut output in as little at 17 minutes, compared to approximately one hour for similar existing designs. MHI and its consortium partners aim to commercialize the SRZ-1200 by the mid-2030s

Sources:

- 1. Deutsche Weld DW; "Germany extends lifetime of remaining nuclear plants"; 17 October 2022
- 2. UxC Weekly, Vol 36, No 39, "Nuclear Power added to South Korea's Sustainable Finance Taxonomy", 26 September 2022
- 3. UxC Weekly, Vol 36, No 40, 3 October 2022

Estimated net asset value as at 21 October 2022



Investment in Uranium		Units	
Uranium oxide in concentrates ("U₃O ₈ ")	(A)	lb	18,805,601
U_3O_8 fair value per pound ⁽¹⁾	(B)	US\$ /lb	52.50
U_3O_8 fair value	(A) x (B) = (C)	US\$ mm	987.3
Cash and other net current assets / (liabilities) ⁽²⁾	(D)	US\$ mm	14.8
Net asset value in US\$ mm	(C) + (D) = (E)	US\$ mm	1,002.1
Exchange Rate ⁽³⁾	(F)	USD/GBP	1.1126
Net asset value in £ mm	(E) / (F) = (G)	£mm	900.7
Number of shares in issue less shares held in treasury ⁽⁴⁾	(H)		183,104,339
Net asset value per share	(G) / (H)	£ /share	4.92

Source:

1) Fair value is based on the daily spot price published by UxC, LLC on 21 October 2022

2) Cash and cash equivalents and other net current assets and liabilities as at 30 June 2022

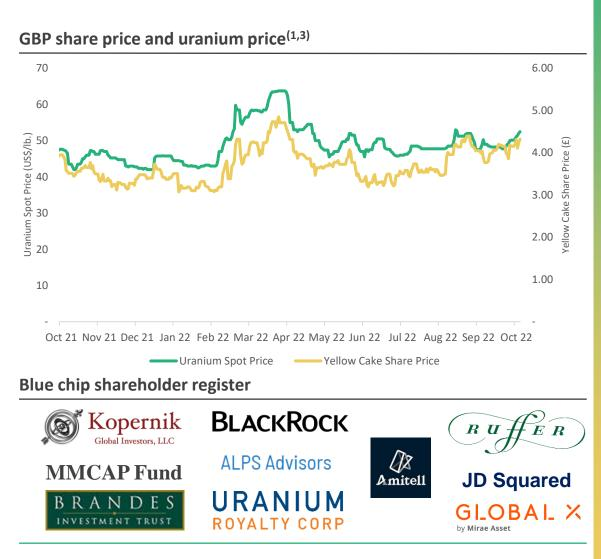
3) Bank of England rate as per 21 October 2022

4) Net asset value per share is calculated assuming 187,740,730 ordinary shares on issue less 4,636,331 shares held in treasury



Yellow Cake corporate summary

Corporate overview	
Last share price ⁽¹⁾	£4.32
NAV per share ⁽²⁾	£4.92
Market cap (mm) ⁽¹⁾	£791.4
Shares out less those held in treasury (mm)	183.1
Shares held in treasury (mm) ⁽²⁾	4.6
52 week high	£4.85
52 week low	£3.07
Analyst coverage and rating	
Analyst coverage and rating Bankof America	Buy
	Buy Buy
Bank of America 🌮	
Bank of America ISO	Buy



Source:

1) Cap IQ on 21 October 2022

2) Yellow Cake's estimated net asset value on 21 October 2022. See calculation on page 3

3) UxC, LLC 21 October 2022

The Uranium Story is Becoming Increasingly Compelling

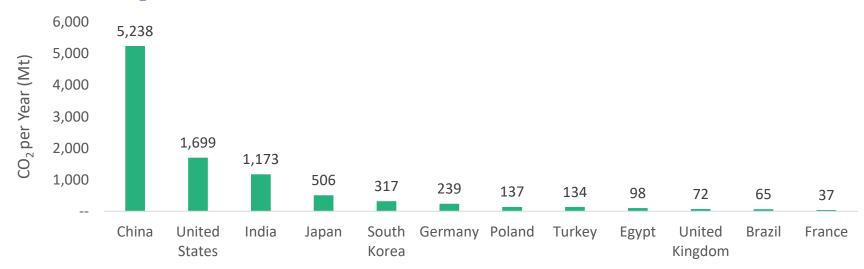


- > Nuclear is being recognised as a contributor to a lower carbon future
 - Provides stable, low carbon baseload power
 - Broad adoption of carbon neutral goals
- High costs of energy infrastructure construction encourages life extensions for existing reactor fleet
- Energy diversification and energy security now a key issue
 - Moving away from dependence on Russian fuels and also looking to diversify away from coal



Nuclear as a Cornerstone of a Low-Carbon Future

Tonnes of CO₂ Emitted by the Power Generation Sector ⁽¹⁾



Selected Net Zero Commitments (2)



Source:

1) International Energy Agency Statistics, 2022

2) Energy and Climate Intelligence Unit, Carbon Neutrality Coalition, Climate Action Tracker; Climate Action Tracker - Net Zero Targets

3) A total of 123 countries have made Net Zero by 2050 commitments - International Energy Agency Statistics, 2022



Future demand for uranium is growing

Global nuclear reactor fleet will continue to grow, especially in China, India, and the Middle East

China	India	Russia	UAE
22 reactors	8 reactors	3 reactors	3 operating reactors,
under construction,	under construction,	under construction,	1 reactors under
38 planned	12 planned	25 planned	construction

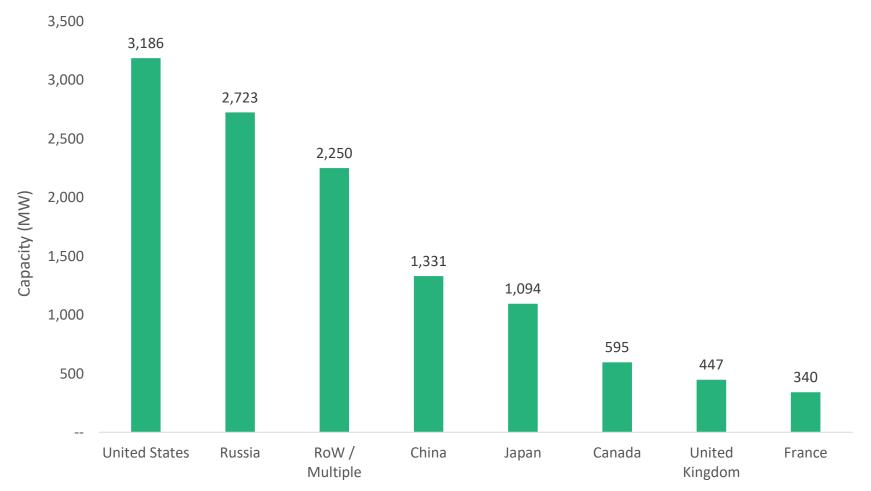
Investment in uranium	Operable reactors ⁽¹⁾	Reactors under construction ⁽¹⁾	Planned reactors ⁽¹⁾	Proposed reactors ⁽¹⁾
World Nuclear Reactor Fleet	437	59	96	330
China Reactor Fleet	54	22	38	158

1) World Nuclear Association, World Nuclear Power Reactors & Uranium Requirements (October 2022)

Small Modular Reactors

An Exciting New Source of Demand

Total Capacity of Small Modular Reactors Under Design, Construction, or Operation ⁽¹⁾



YELLOW CAKE PLO

Source:

1) International Atomic Energy Agency, "Advances in Small Modular Reactor Technology Developments", 2020

Broad Based Impetus to Protect Existing Nuclear Capacity



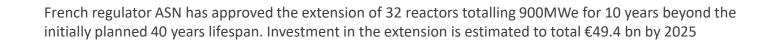
Selected Recent Reactor Extension Activity ⁽¹⁾



Previously set to shut down in 2025, both Doel 4 and Tihange 3 have been approved to continue operations until 2035 by the Federal Agency for Nuclear Control



Fortum is seeking an extension on both of its Loviisa power plant units until 2050; if approved Fortum would invest an estimated €1.0 bn total



The Yoon administration is seeking a 10-year extension for Unit 2 of the Kori power plant, extending the license to operate from 2023 to 2033

Following increasing emphasis on nuclear power from the UK government, EDF has awarded work contracts for a 20 year life extension study at Sizewell B, previously scheduled for decommission in 2035

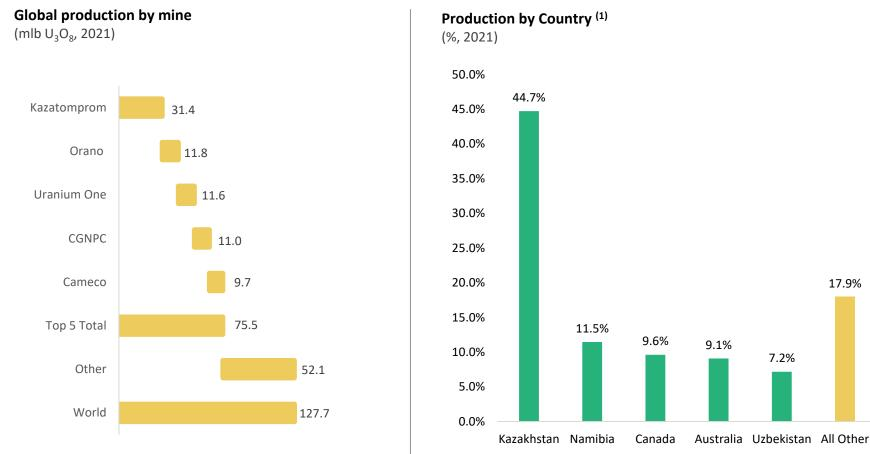
Source:

1) UxC Weekly Vol 36 No 20; The Financial Times, "UK looking to extend life of nuclear plant by 20 years amid energy crisis"; World Nuclear News, "Fortum to seek license extension for Loviisa plant"; S&P Global, "French nuclear regulator approves review of 10-year lifespan extension or 900 MW fleet"



Global Uranium Supply Side is Concentrated

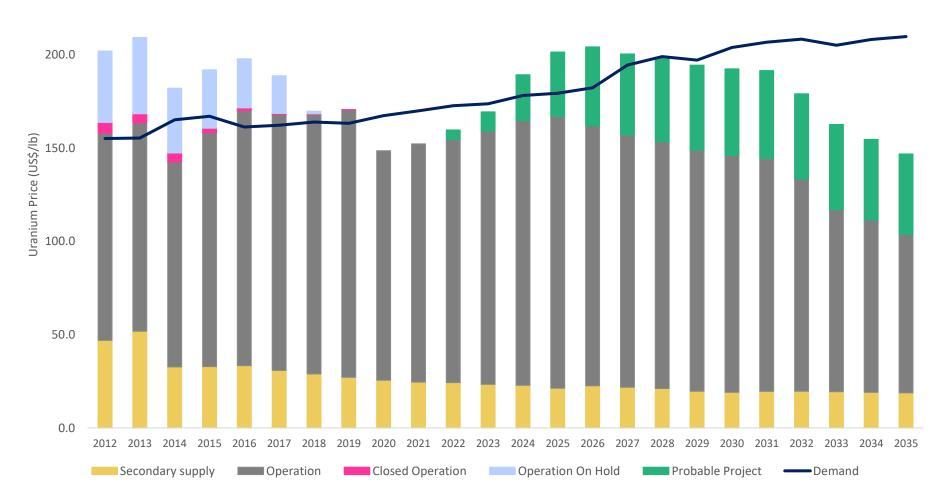
 U_3O_8 Production is Concentrated, with the Top 5 Companies Producing 59% of the Total Supply in 2021⁽¹⁾



92 VELLOW CAKE PLC

Uranium supply-demand balance

250.0



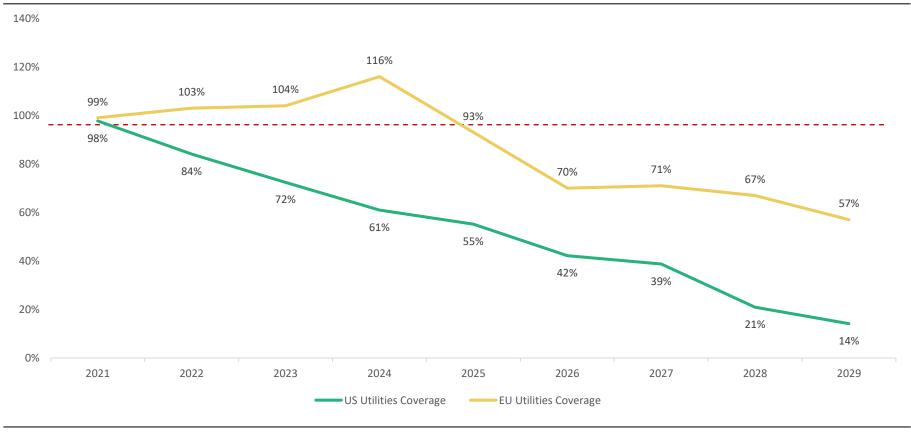
Source: 1) MineSpans (May 2022)



Long-term contracts need to be replaced

Contract covering has the potential to create a rapid tightening of the spot market

Future contracted coverage rates of US and European utilities



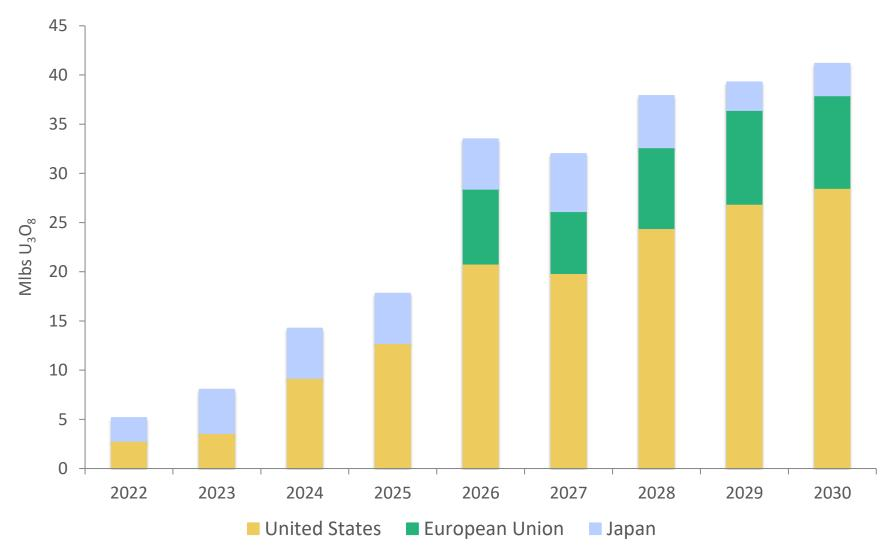
Source:

1) US Energy Information Administration: Maximum anticipated uranium market requirements of owners and operators of U.S. civilian nuclear power reactors, 2021–2030, at end of 2020 (May 2021, Table 12)

2) Euratom Supply Agency Annual Report 2020 (2021)

Unfilled Uranium Requirements – United States / European Union / Japan (31 Dec 2021)





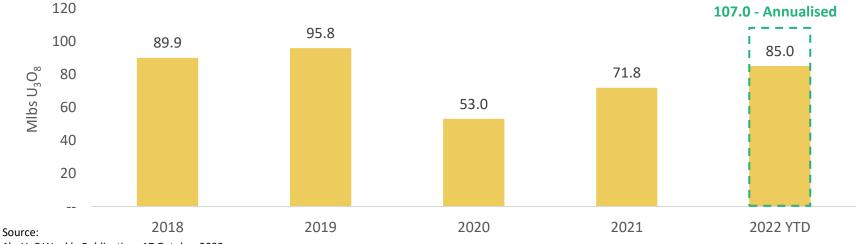
Source: 1) USDOE-EIA / Euratom/ TradeTech



Utilities are Returning to the Term Market

Term Contracting Volume

- 2022 term contracting volume of 85.0 million lbs. to 17 October as compared to 52.6 million lbs. in the same period for 2021
 - Annual term contracting volume averaged 73 Mlbs./year 2013-2021
- Junior Producer Contracting (ex. Cameco / Orano / Kazatomprom)
 - Energy Fuels (White Mesa Mill Utah)
 - EnCore Energy (Rosita ISR Texas)
 - Ur-Energy (Lost Creek ISR Wyoming)
 - Paladin Energy (Langer Heinrich Namibia)
 - Global Atomic (Dasa Niger)



Term Market Buying Trend - 2022 (1)

¹⁾ UxC Weekly Publication, 17 October 2022



Impacts of Russian Invasion of Ukraine

- Western Nuclear Utility Dependency on Russian Nuclear Fuel
- Political / Economic Sanctions
- Utility "Self Sanctioning"
- "Deglobalization" of Nuclear Fuel Market
 - Russian nuclear fuel deliveries to the EU since 1975 and the U.S. since 1980
- Initial Utility Focus Uranium Conversion / Enrichment
- Expansion of Western Nuclear Fuel Supply Sources
 - Long-Term Contracts (8-10 years) needed at "sustainable" price levels
- "Transition Period" (2022-2025/2026)

Capacity Constraints Impacting the Front-End of the Nuclear Fuel Cycle



Canada United States

Front-End Nuclear Cycle Overview⁽¹⁾ Mining Conversion Enrichment **Fuel Fabricat** Global Conversion Capacity⁽²⁾ Global Enrichment Capacity⁽³⁾ 15 15 30.0 27.7 16.0 14.0 12.5 12.5 25.0 0.121 (Mt O) 0.08 (Mt O) 0.8 0.0 0.0 0.0 0.0 0.0 Capacity (SWU) 18.3 20.0 7 15.0 10.0 7.5 6.8 4.0 5.0 2.0 0.1

United Kingdom

France

China

Russia

Source:

1) World Nuclear Association, Nuclear Fuel Cycle Overview, April 2021

France

China

2) World Nuclear Association, Conversion and Deconversion, January 2022

Russia

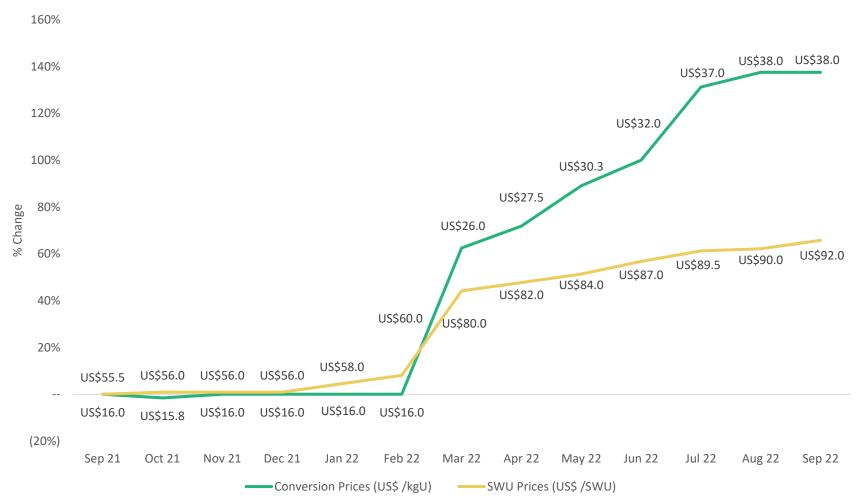
3) World Nuclear Association, Uranium Enrichment, September 2020

Other

FLLOW CAKE PL

Market Price Movements in Conversion and Enrichment

Conversion and SWU Price Increases - L12M⁽¹⁾



Source: 1) UxC Weekly Publications 4 October 2021 – 17 October 2022

